DEBATE

Open Access



Pure intervention effect or effect in routine health care - blinded or non-blinded randomized controlled trial

Antti Malmivaara^{1,2}

Abstract

Background: Randomized trials provide the most valid evidence of effectiveness of interventions. The study aims to determine the primary study question for randomized controlled trials; to evaluate the study questions in trials on effectiveness of arthroscopic meniscectomy for meniscal rupture of the knee; and to explore the clinical and research implications.

Methods: Previous studies on benchmarking controlled trials were utilized. A literature search was undertaken to find the trials on arthroscopic surgery for meniscal rupture of the knee, data was extracted, and checked for accuracy twice.

Results: The first question in RCTs is whether to assess the pure intervention effect, or intervention effect in routine health care circumstances. The former necessitates a double blinded design and the latter a non-blind design. The trials on arthroscopic meniscectomy of the knee showed considerable differences in study characteristics.

Conclusions: The study question in RCTs on pure intervention effect dictates use of blinded design, while question of intervention effect in routine health care dictates use of non-blinded design. Blinding should not be considered a validity criterion when study question is on effectiveness in routine health care. When informing patients, the potential for other effects besides the pure intervention effect should be considered.

Keywords: Randomized controlled trial, Blinding, Effectiveness, Cost-effectiveness, Arthroscopic partial meniscectomy, Clinical comparability, Applicability, Study question analysis

Background

The experimental studies, particularly randomized controlled trials (RCTs) provide the least biased information on effectiveness of medical interventions and create the basis for systematic reviews on effectiveness of interventions [1]. Blinding of patients and care givers safeguards that knowledge of treatment allocation will not confound the effectiveness estimates [1]. However, the effect estimates may vary between blinded and non-blinded RCTs, and this variation may be dependent on the outcome. Perceived outcomes, for example pain, may be reduced by the placebo effect in non-blinded real-world circumstances, while some objective outcomes, e.g.

Correspondence: antti.malmivaara@thl.fi

mortality may show less difference between blinded vs. non-blinded comparisons [2, 3]. The effectiveness of arthroscopic partial meniscectomy (APM) for a ruptured meniscus of the knee has been under debate in scientific journals [4–10], and was thus chosen for obtaining empirical data for the current study.

The aims of this study were to find and operationalize the study question to be considered first in randomized controlled trials (RCTs); to assess consequences of this operationalization both conceptually and by using empirical data on effectiveness of arthroscopic meniscectomy for meniscal rupture of the knee; and to explore the consequent clinical and research implications.

Methods

The present study utilized the methods for observational effectiveness studies, the benchmarking controlled trials

© The Author(s). 2018 **Open Access** This article is distributed under the terms of the Creative Commons Attribution 4.0 International License (http://creativecommons.org/licenses/by/4.0/), which permits unrestricted use, distribution, and reproduction in any medium, provided you give appropriate credit to the original author(s) and the source, provide a link to the Creative Commons license, and indicate if changes were made. The Creative Commons Public Domain Dedication waiver (http://creativecommons.org/publicdomain/zero/1.0/) applies to the data made available in this article, unless otherwise stated.



¹Centre for Health and Social Economics, National Institute for Health and Welfare, Mannerheimintie 166, 00270 Helsinki, Finland

²Orton Orthopaedic Hospital and Orton Research Institute, Orton Foundation, Helsinki, Finland

(BCTs), where there is a need for a very detailed description of the study questions, selection of patients, characteristics of patients, interventions, and outcomes [11]. In BCTs the study question is always on effectiveness in routine health care. The BCT framework was used to assess which is the first study question to be asked in experimental studies, the randomized controlled trials (RCTs).

Literature search was undertaken to find all randomized controlled trials published in peer-reviewed journals assessing effectiveness of arthroscopic partial meniscectomy of the knee in comparison to any other non-pharmacological treatment, including sham surgery, among patients having knee pain, with at least one-year follow-up. Trials focusing on knee osteoarthrosis were excluded. The following key words were used: arthroscopic partial meniscectomy, randomized controlled trial, systematic review. Cochrane CENTRAL, Ovid MEDLINE, and Web of Science databases till October 2017 were used to find the eligible articles by the author, who checked the search findings to exclude misclassifications. The search strategy is described in Additional file 1.

The descriptive information in each trial concerning blinded vs non-blinded study design, selection of patients, and characteristics of patients, interventions and outcomes were extracted by the author, who rechecked twice the accuracy of the data. The study question characteristics were also depicted in a flow chart to show the similarities and differences between the studies.

Results

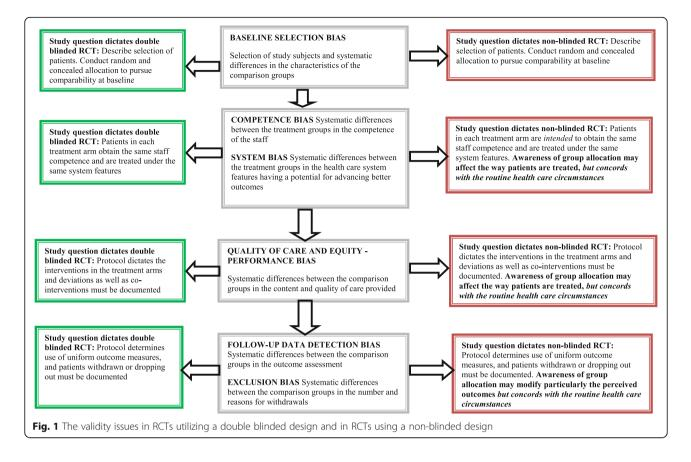
Characteristics of RCTs assessing pure intervention effect or effectiveness in real-world health care are shown in Table 1. The validity issues in RCTs utilizing a double blinded design and in RCTs using a non-blinded design are shown in Fig. 1. The double blinded design aims to assess the pure (specific) effects of an intervention, often biologic effects; while in routine health care the specific effect is complemented with a placebo effect and non-specific effects caused by the interaction between the patient and those providing care (Fig. 2).

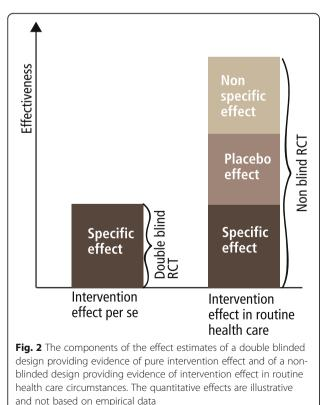
Study question dictates double blinded study design

When the study question is to assess the pure intervention effect the answer can be obtained only by a double blinded design (Table 1). The comparison can be between active intervention and placebo, or between two or more active interventions. When the comparison is to placebo, the study assesses the incremental effectiveness of the intervention beyond the effect caused by placebo. The study question in a double blinded randomized controlled trial is on pure (usually biological) effect of the treatment, while the clinical question in routine health care, where the patient and the care provider are always aware of the treatment options, is on what is the biological effect of the intervention plus the placebo effect of this intervention, Furthermore the overall effect is increased with non-specific treatment effects (information, advice, support) related to the

Table 1 Characteristics of randomized controlled trials (RCTs) aiming to study effectiveness (or cost-effectiveness) of an intervention per se or effectiveness (or cost-effectiveness) of an intervention in routine health care circumstances

per se or ellectiveness (or cost-ellectiveness)	of an intervention in routine nearth care cir	cumstances
The first choice/appraisal to be made when planning/assessing a RCT \rightarrow Characteristics of RCTs aiming to study effectiveness per se or in routine health care \downarrow	RCT aiming to study effectiveness of an intervention per se	RCT aiming to study effectiveness of an intervention in routine health care circumstances
Study design	Double-blinded study design	Non-blinded study design
Validity for assessing effectiveness of intervention per se	Valid design	Not a valid design
Validity for assessing intervention effectiveness in routine health care	Not a valid design	Valid design
Appropriateness for informing patients in routine health care; including use of number needed to treat (NNT) figures from double blinded RCTs	May give biased estimates, and in case of a placebo controlled trial, estimates may undervalue the effectiveness in routine health care	Gives non-biased estimates for intervention effectiveness in a particular routine health care; evidence is generalizable to similar patient, intervention, and health care contexts
Validity of cost-effectiveness estimates and incremental cost-effectiveness ratios (ICERs) in relation to routine health care	May give biased estimates, and in case of a placebo controlled trial, may undervalue the cost-effectiveness in routine health care	Gives non-biased estimates for intervention effectiveness in a particular routine health care.
Appropriateness of blinding of patients and health care providers as validity criteria of individual RCTs	Yes	No
Appropriateness for assessing efficacy (i.e. effectiveness in ideal circumstances) of interventions	Yes	Yes
Capability to provide effectiveness estimates applicable to everywhere anytime	No	No





intervention under study (Fig. 2).Therefore, double blind placebo controlled trials do not answer the question of effectiveness in routine health care. When two or more active interventions are compared with another in a double blind RCT the study assesses difference in effectiveness between the interventions, when placebo effect has been controlled by the double blinded design.

Study question dictates non-blinded study design

In routine health care patients and their health care providers are always aware of the treatment options and to concord with this a non-blinded RCT is necessary (Table 1). When the comparison is between active intervention and no intervention (a choice to be made in clinical praxis), the study assesses the pure intervention effect plus its placebo effect plus non-specific treatment effects in comparison to none of these three effectiveness components (Fig. 2). Similarly, when the comparison is between two active interventions the study question again accords with the clinical question in routine health care, where in both groups the specific effect, placebo effect and non-specific effect add to the effectiveness estimates.

The study questions in RCTs on arthroscopic partial meniscectomy

The primary literature search of the three databases found altogether 2375 abstracts of articles. Based on data in abstracts altogether 6 randomized controlled trials (RCTs) assessing effectiveness of arthroscopic partial meniscectomy and fulfilling the inclusion criteria where found (Table 2). [12-17]

All the 6 trials had reported appropriately the items needed for assessment of the study question. Information of patients' selection process to the study was limited in five studies (Table 2). In one study, Gauffin et al., it was reported that more than 95% of patients were referred by the general practitioners to the study hospital from its catchment area19. The number of patients recruited per year per hospital varied from 6 to 82 between the studies. The proportion of eligible patients declining participation varied from 3 to 55%.

Very little or nothing was reported on general health status, comorbid conditions, behavioural factors like degree of physical activity, environmental factors like work conditions, or on degree of education or other socioeconomic factors of the patients (Table 2).

The trial by Gauffin et al. was the only study, which had a prerequisite of 12 weeks of exercises before eligibility of the patients was considered. In three studies previous exercise was not required before randomizing patients (Table 2).

In four studies crossover from conservative treatment to surgery varied from 19 to 36% during one year follow-up. In the studies by Sihvonen et al. and Yim et al. the cross-over was negligible.

Four studies used KOOS (Knee injury and Osteoarthritis Outcome Score) as their primary outcome; one study used WOMAC (Western Ontario and McMaster Universities Osteoarthritis Index), one study used visual analogue scale for pain and the Lysholm Knee Scoring Scale. Only one study used the meniscal lesion specific WOMET (Western Ontario Meniscal Evaluation Tool) as the primary outcome (Table 2). In one study no patient dropped out from the follow-up, in four trials at least 90% of patients did attend the primary follow-up; in one study (Gauffin et al.) 20% and 7% of patients were lost to follow-up in the exercise and APM groups, respectively.

Figure 3 shows in a flow chart the characteristics of the study questions: the pure intervention effect or effectiveness of intervention in routine praxis; representativeness of the study populations, the treatments before patients were considered eligible for the trial, the contents of the treatments in the actual experiment, and the primary outcome measures. Five of the RCTs had a non-blinded study design, and one had a double blinded design. Only one study, Gauffin et al., had recruited a comprehensive (and thus representative) patient population from its catchment area [16]. There were between study differences in the degree of concomitant osteoarthrosis of the knee. Gauffin et al. was the only study, which had 12 weeks of exercises tried before surgery. The content of the index and control interventions varied as well as the primary outcomes and their decisive time-points. In the trial by Gauffin et al., arthroscopic partial meniscectomy was more effective than exercise therapy. In the four other RCTs no treatment effectiveness was found. The only trial with a double blinded design, Sihvonen et al., found no effectiveness of arthroscopic partial meniscectomy in comparison with sham surgery.

Discussion

The main finding of this paper is that *the study question* of assessing pure intervention effect *dictates* use of a double blinded design, and the study question of assessing effectiveness of intervention in routine health care settings *dictates* use of non-blinded RCT (Table 1, Fig. 1).

Table 2 and Fig. 3 show that all the RCTs on effectiveness of arthroscopic meniscectomy have studied a different study question, and therefore it was not possible to assess empirically the differences in effectiveness between those studies with non-blinded vs those with a blinded study design.

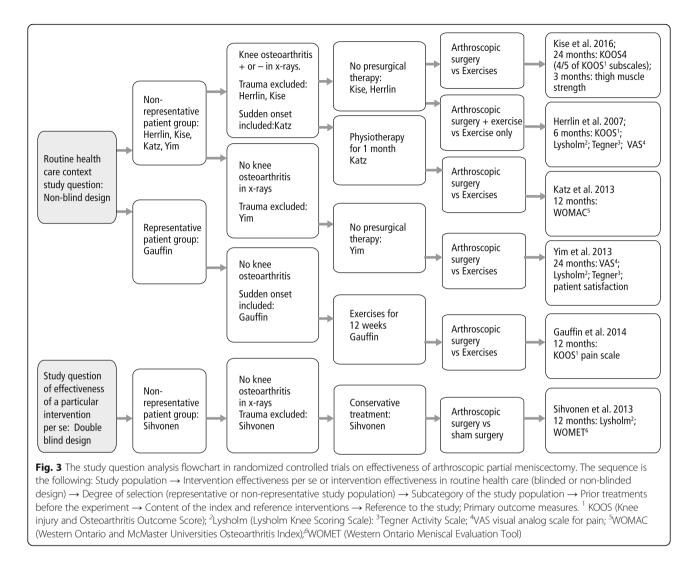
Double-blinded placebo controlled RCTs are needed to ensure that the intervention has favorable biological effects, and that the effects exceed the potential harms. If there is enough evidence that the intervention does not have any biological effect in a particular patient group, it may not be justified to study effectiveness of this intervention among similar patients in routine health care. Non-blinded RCTs are needed to gain evidence of effectiveness in routine health care circumstances, and double blinded RCTs, which have shown effectiveness of an intervention per se, should be followed by non-blinded RCTs to evaluate the effect in routine health care circumstances.

The effectiveness shown by a double blinded RCT is different from the effectiveness in ordinary health care circumstances, because in the latter placebo effects and non-specific treatment effects add to the pure intervention effect. Consequently, evidence of effectiveness from blinded placebo controlled RCTs, may not be as such valid for decisions in routine health care, and neither for informing patients. The blinded RCTs may underestimate effectiveness in routine health care, where placebo and non-specific effects add to the pure intervention effect; making also the number needed to treat figures biased. Therefore, when informing patients the potential for the placebo effect and non-specific effects to increase further the pure intervention effect should be taken into account.

Table 2 The main (characteristics of the six ran	Table 2 The main characteristics of the six randomised controlled trials assessing effectiveness of arthroscopic partial meniscectomy	essing effectiveness of arthro	oscopic partial menisce	ectomy	
Year, Study, country → JStudy characteristics	2007 and 2013, Herrlin et al. [12] Sweden	2013, Katz et al. [13] USA	2013, Sihvonen et al. [14] Finland	2013, Yim et al. [15] South-Korea	2014, Gauffin et al. [16] Sweden	2016, Kise et al. [17] Norway
1. Study type						
1.1. Assessment of intervention effect per se	ON	O	Yes	OZ	No	ON
1.2. Assessment of real world effectiveness	Yes	Yes	No	Yes	Yes	Yes
 Selection of patients 						
2.1. Eligiblity criteria	45-64 years; knee pain without a trauma, daily or almost daily pain during last 2-6 months; knee osteoarthritis (Ahlbäck ⁶ grade 0 or 1); medial meniscal tear on MRI	Symptomatic (at least four weeks) patients 245 years with a meniscal tear and osteoarthritis on MRI or radiography Excluded: Chronically locked knee, Kellgren- Lawrence grade 4	35 to 65 years; knee pain for > 3 months, clinical findings consistent with a tear of the medial meniscus and verified by MRI. Excluded: obvious traumatic onset or knee osteoarthritis (Kellgren-Lawrence ^c grade > 1)	Degenerative horizontal tear of the posterior horn of the medial meniscus on MRI; daily knee pain MRI; daily knee pain Exclusion: a history of definite trauma	age 45–64, symptoms more than 3 months, Allbäck ^c grade 0 in X-rays; had undergone prior physiotherapy	35–60 years; unilateral knee pain more than two months without a major trauma; medial degenerative meniscal tear by MRI; radiographic changes at most, grade 2 byKellgren-Lawrence ^c
2.2. Description of patients' clinical path before being eligible	ON	e O N	Q	No	Yes	No
2.3. Comprehensive population of catchment area	ON	No	OZ	No	Yes	No
2.3. Place and time of recruitment. Number of patients per hospital year.	1 orthopedic clinic; June 2003 to Apr 2005 → 82 patients per hospital per year	7 tertiary centers, from June 2008 to Aug 2011 → 16 patients per hospital per year	5 orthopedic clinics; Dec 2007 to Jan 2013 → 6 patients per hospital per year	1 orthopedic clinic; Jan 2007 to July 2009. → 43 patients per hospital per year	1 orthopedic clinic; Mar 2010 to Apr 2012 → 71 patients per hospital per year	2 hospitals; Oct 2009 to Sep 2012 → 23 patients per hospital per year
2.4. Declining participation N (%)	40%	433/784 (55%)	24/205 (12%)	49/162 (30%)	5/179 (3%)	85/226 (38%)
2.5. Pre-intervention therapy	°Z	Medications, activity limitation or physical therapy for at least 4 weeks	Conventional conservative treatment	No	Physiotherapy (exercise) for at least 3 months	No
2.6. Verification of diagnosis	Clinically ^b and by MRI	Clinically and by MRI	Clinically and by arthroscopy	Clinically and by MRI	Clinically	Clinically and by MRI
2.7. Osteoarthrosis (OA); based on X-rays/MRI	Yes or no OA ^c : X-rays only	Yes or no OA ^c . X-rays; Yes OA: MRI	No OA ^c : X-rays only	No OA ^c : X-rays only	No OA ^c . X-rays only	Yes or no OA ^c : X-rays only
2.8. History of a trauma as an exlusion or inclusion criterion	Excluded: Traumatic knee pain	Included: Sudden onset of symptoms; Excluded: Iocked knee	Excluded: Obvious traumatic onset	Excluded: History of definite trauma	Included: Sudden onset of symptoms; Excluded:	Excluded: Sudden onset of symptoms

Table 2 The main c	haracteristics of the six rar	Table 2 The main characteristics of the six randomised controlled trials assessing effectiveness of arthroscopic partial meniscectomy (Continued)	essing effectiveness of arthr	oscopic partial menisc	ectomy (<i>Continued</i>)	
Year, Study, country → ↓Study characteristics	2007 and 2013, Herrlin et al. [12] Sweden	2013, Katz et al. [13] USA	2013, Sihvonen et al. [14] Finland	2013, Yim et al. [15] South-Korea	2014, Gauffin et al. [16] Sweden	2016, Kise et al. [17] Norway
					locked knee	
3. Baseline characteristics (incl. Primary outcomes)	C CS					
3.1. Number of patients	180 (data on 90)	351	146	108 (data on 102)	150	140
 3.2. Clinical important data^d Age, gender, outcomes: primary follow-up time; pain, disability, (<i>primary</i> outcome^d: (APM/ comparator) 	56 yrs., 61% males; KOOS pain ^e 56/62 (median), VAS ^f at physical activity 6/5 (median); Lysholm ⁹ 61/73	59/58, 43% males; 6 months, <i>WOMAC^h (OA scale)</i> 37/38, KOOS pain 46/47	53 yrs., 61% males; Lysholm ¹ 60,60; WOMET56/53; Pain after exercise (NRS ^f) 5.8/6.1	57 yrs., 21% males; Pain VAS ⁶ 5.2/4.9; Lysholm ⁱ 64/65	54 yrs. 73% males; KOOS pain 55/58	49/50 yrs., 61% males; 24 months; KOOS pain 68/63; Knee function 64/58, KOOS ₄ score 54/60
3.3. Health status/risk status	No	OZ	OZ	No	No	OZ
3.4. Comorbidity	No	No	No	No	No	No
3.5. Behaviour (e.g. lifestyle)	Yes (sports activity)	Yes (physical activity)	OZ	No	Yes (physical activity)	Yes (smoking)
3.6. Environment (e.g. work conditions)	Yes (physical activity at work)	oz	No	No	No	Q
3.7. Inequality (e.g. socioeconomic status)	No	oZ	Q	No	No	Yes (education)
4. Interventions						
 4.1. Content of the arthroscopic partial meniscectomy APM + possible co-interventions (N randomised) 	APM 44, debridement 14, (90, data of 47) + Exercises twice a week, 8 weeks	APM, removing loose fragments of cartilage (174, data of 161)	APM (70)	APM 54 (3 patients with additional procedures ⁽⁵⁾ + home exercise 8 weeks (54)	APM 56, other procedures 5, no procedures 8 + Unsupervised exercises (75)	APM (70)
4.2.Content of the comparison intervention (N)	Exercises twice a week, 8 weeks (90, data of 43)	Exercises 1–2 times weekly, 6 weeks (177, data of 169)	Sham APM (75)	Supervised exercises, thrice weekly for 3 weeks. Home exercise, 8 weeks (54)	Unsupervised exercises 2 times weekly 12 weeks (75)	Exercises 2–3 times weekly, 12 weeks (70)
4.3. Attendance in exercise therapy (%)	Unclear	91% attended 8 visits	Not applicable	Unclear	Unclear	43/70 (61%) at least satisfactory
4.4. Failure to obtain surgery (%)	0 (0%)	9/174 (5%) at one year	0 (0%)	1/54 (2%)	9 (12%) at one year	6/70 (9%)
4.5. Crossover to surgery (%)	13/46 (28%) during 24 months	59/177 (33%) at one year	Sham 5 (7%) (APM 2 (3%))	1/54 (2%) ^k	16/75 (21%)	13/70 (19%)
4.6. Rehabilitation	Not reported	Not reported	Not reported	Not reported	Not reported	Not reported

Year, Study, country → ↓Study characteristics	2007 and 2013, Herrlin et al. [12] Sweden	2013, Katz et al. [13] USA	2013, Sihvonen et al. [14] Finland	2013, Yim et al. [15] South-Korea	2014, Gauffin et al. [16] Sweden	2016, Kise et al. [17] Norway
(additional)						
4.7. Other use of health care services	Not reported	Not reported	Not reported	Not reported	Not reported	Not reported
4.8. Sickleaves 5. Outcomes	Not reported	Not reported	Not reported	Not reported	Not reported	Not reported
5.1. Primary outcomes	6 months: KOOS ^e ;Lysholm ^{9,} Tegner ¹ , VAS ^f	12 months: WOMAC ^h	12 months: Lysholm ^{9,} WOMET; Pain after exercise (NRS ¹)	24 months: VAS ^f , Lysholm ⁹ , Tegner ^f , patient satisfaction	12 months: KOOS ^e pain scale	KOOS4 (4/5 of KOOS ^e subscales); 3 months: thigh muscle strength
5.2. Follow-up percentage; reasons for dropping out reported: Yes/No	Exerc:96% (47/49) APM: 96% (45/47) No	Physiotherapy: 93% (164/177) APM: 90% (156/174) Yes	Sham surgery: 100% (76/76) APM:100% (70/70) No drop-outs	Non-operative: 96% (52/54) APM: 93% (50/54) Yes	Exerc:93% (70/75) APM: 80% (60/75) No	Exerc: 89% (62/70) APM: 91% (64/70) No
5.3. Outcomes assessed separately for disadvantaged patients (e.g. poor socioeconomic status)	9 Z	o	o	No	N	N
<i>APM</i> arthroscopic partial meniscectomy, ^a Selection to the tertiary centers not dess ^b History and physical examination ^c Kellgren-Lawrence classification: 0–1 (SiH ^d Mean values if not otherwise indicated ^e KOOS (Knee injury and Osteoarthrifts OL ^f VAS visual analog scale; NRS (numeral ra ^g Lysholm (Lysholm Knee Scoring Scale) ^h WOMAC (Western Ontario and McMaste ^w OMET (Western Ontario and McMaste ^b Primary outcome named by the authors	<i>APM</i> arthroscopic partial meniscectomy, <i>OA</i> osteoarthrosis, <i>MRI</i> magnetic r ⁵ selection to the tertiary centers not described ^b History and physical examination ^r Kellgren-Lawrence classification: 0–1 (Sihvonen, Yim), 0–2 (Kise) 0–3 (Katz) ^d Mean values if not otherwise indicated ^e KOOS (Knee injury and Osteoarthritis Outcome Score) ^d VAS visual analog scale; NRS (numeral rating scale) ^d VS visual malog scale; NRS (numeral rating scale) ^d VDMAC (Western Ontario and McMaster Universities Osteoarthritis Index ^{MOMMET} (Western Ontario and by the authors ^d Primary outcome named by the authors	<i>APM</i> arthroscopic partial meniscectomy, <i>OA</i> osteoarthrosis, <i>MRI</i> magnetic resonance imaging ³ election to the tertiary centers not described ^b History and physical examination ⁴ Kellgren-Lawrence classification: 0–1 (Sihvonen, Yim), 0–2 (Kise) 0–3 (Katz); Ahlbäck classification: 0 (Gauffin); 0–1 (Herrlin) ⁴ Kellgren-Lawrence classification: 0–1 (Sihvonen, Yim), 0–2 (Kise) 0–3 (Katz); Ahlbäck classification: 0 (Gauffin); 0–1 (Herrlin) ⁴ Mean values if not otherwise indicated ⁴ Monos (Knee injury and Osteoarthritis Outcome Score) ⁴ VaS visual analog scale; NRS (numeral rating scale) ⁶ MOMAC (Western Ontario and McMaster Universities Osteoarthritis Index ⁴ WOMAC (Western Ontario and McMaster Universities Osteoarthritis Index ⁴ MOMAT (Western Ontario and by the authors	nce imaging bäck classification: 0 (Gauffin); 0	-1 (Herrlin)		



These findings have implications also for health economics. The most valid way to obtain evidence on cost-effectiveness of a particular intervention is by an economic analysis alongside a randomized controlled trial [18]. However, if a double blinded design has been utilized, the effectiveness consists only of the effect of the pure intervention effect, and does not reflect the routine health care context, where there is also the placebo effect plus the effects provided by the interaction between the patient and the therapists. Thus, cost-effectiveness information from double blind RCTs with economic analysis should be followed by non-blinded trials to answer the routine health care study question. This applies also to modelling studies assessing the incremental cost-effectiveness ratios (ICERs): double blinded RCTs may not provide valid effectiveness estimates, as the placebo effect and other effects by routine health care are not considered. Thresholds for acceptable cost per one health related quality of life (HRQoL) are used in some countries like UK [19]. Again, the ICER estimates based on double blinded placebocontrolled trials may be biased and lead to larger costs per health-related quality of life (HRQoL), than actually occur in routine health care circumstances for which the estimates are intended.

Blinded RCTs are not the best way to assess efficacy (i.e. effectiveness in ideal circumstances) of an intervention, but ideal circumstances (meticulously selected patient population, most competent staff) can be designed equally well also for the non-blinded, routine health care experiments. Double blinded randomized trials are often conducted in optimal circumstances, and in these cases may reveal the best attainable effectiveness estimates, but they may also be conducted - as pragmatic trials - in routine health care contexts. Consequently, the idea of categorically denoting efficacy to double blind RCTs and effectiveness to non-blinded RCTs may not be justifiable.

The extent of the placebo effects and non-specific effects in routine health care may be dependent on the individual patient, and on the health care provider, and how well they are able to communicate between each The assessment of risk of bias (internal validity) of the two study designs differs. When the study question is on intervention effectiveness per se, the success of double blinding and concealment of treatment allocation are of outmost importance. But, when the study aims to quantify the effectiveness of an intervention in routine health care circumstances, where both patients and health care staff are aware of the interventions chosen, *blinding is not justified*. Hitherto, the instructions for assessment of risk of bias in RCTs consider success of blinding in all RCT designs an important validity criterion [21]. The present paper argues that this interpretation is not tenable, and a distinction should be made between the two main study questions, which dictate whether to use blinded RCTs or non-blinded RCTs.

The study question analysis on arthroscopic meniscectomy of the knee shows major differences in the characteristics of the six trials, and all the trials are clinically heterogeneous. Therefore comparison of the double blinded vs non-blinded trials is not appropriate. The trial by Gauffin et al., which found effectiveness in routine health care, might be reproduced in a double blinded design with a sham surgery comparison to quantify the pure intervention effect in this representative patient population. In the four other non-blinded RCTs no treatment effectiveness was found, and considering the invasive nature of the intervention, with potential harms there may not be an indication to repeat these experiments in a double blinded design. In the only double blinded trial by Sihvonen et al. no benefits of surgery were found. As the surgery involves potential risks, there is no justification to proceed into non-blinded study design using same patient, intervention and outcome characteristics.

The study question analysis can be applied for planning and assessing of future RCTs, and for assessment of clinical homogeneity in systematic reviews.

Conclusions

When the aim is to assess pure intervention effect, a double blinded RCT is indicated, and when the intention is to assess effectiveness of an intervention in routine health care circumstances, a non-blinded RCT is required. Appropriate blinding of patients and therapists is an essential validity criterion when assessing pure intervention effect, but blinding is contraindicated, when assessing effectiveness of interventions in routine health care. There is a need for non-blinded trials assessing effectiveness and cost-effectiveness in different patient groups and health care settings. When informing patients, the potential for additional effects besides the pure intervention effect should be considered. The study question analysis of the RCTs on arthroscopic meniscectomy of the knee showed that all the trials are clinically heterogeneous, and do not allow a meta-analysis or a comparison of the double blinded vs non-blinded trials.

Additional file

Additional file 1: Literature search strategy. (DOC 40 kb)

Abbreviations

BCT: Benchmarking Controlled Trial; HRQoL: Health Related Quality of Life; ICER: Incremental cost-effectiveness ratio; RCT: Randomized Controlled Trial

Acknowledgements

Asko Lukinmaa is acknowledged for valuable comments of the text; Seija Puro for the graphics; and Ritva Miikki for the literature search strategy. Riitta Malmivaara, BA, MSc is acknowledged for reviewing the English language.

Funding

The project was funded by the National Institute of Health and Welfare, Helsinki, Finland.

Availability of data and materials

All data generated or analysed during this study are included in this published article.

Authors' contributions

The author has developed the idea for the paper and written the manuscript solely.

Ethics approval and consent to participate

Not applicable.

Consent for publication

Not applicable.

Competing interests

The author declares that he has no competing interests.

Publisher's Note

Springer Nature remains neutral with regard to jurisdictional claims in published maps and institutional affiliations.

Received: 15 September 2017 Accepted: 23 August 2018 Published online: 31 August 2018

References

- Moher D, Hopewell S, Schulz KF, Montori V, Gotzsche PC, Devereaux PJ, Elbourne D, Egger M, Altman DG. CONSORT 2010 explanation and elaboration: updated guidelines for reporting parallel group randomised trials. BMJ. 2010;340:c869.
- Wechsler ME, Kelley JM, Boyd IO, Dutile S, Marigowda G, Kirsch I, Israel E, Kaptchuk TJ. Active albuterol or placebo, sham acupuncture, or no intervention in asthma. N Engl J Med. 2011;365(2):119–26.
- Veerus P, Fischer K, Hakama M, Hemminki E, EPHT Trial. Results from a blind and a non-blind randomised trial run in parallel: experience from the Estonian postmenopausal hormone therapy (EPHT) trial. BMC Med Res Methodol. 2012;12:44. 2288–12-44
- Monk P, Garfjeld Roberts P, Palmer AJ, Bayliss L, Mafi R, Beard D, Hopewell S, Price A. The urgent need for evidence in arthroscopic meniscal surgery: a systematic review of the evidence for operative Management of Meniscal Tears. Am J Sports Med. 2017;45(4):965–73.
- Swart NM, van Oudenaarde K, Reijnierse M, Nelissen RG, Verhaar JA, Bierma-Zeinstra SM, Luijsterburg PA. Effectiveness of exercise therapy for meniscal

lesions in adults: a systematic review and meta-analysis. J Sci Med Sport. 2016;19(12):990–8.

- van de Graaf VA, Wolterbeek N, Mutsaerts EL, Scholtes VA, Saris DB, de Gast A, Poolman RW. Arthroscopic partial meniscectomy or conservative treatment for nonobstructive meniscal tears: a systematic review and meta-analysis of randomized controlled trials. Arthroscopy. 2016;32(9):1855–65. e4
- Lamplot JD, Brophy RH. The role for arthroscopic partial meniscectomy in knees with degenerative changes: a systematic review. Bone Joint J. 2016;98-B(7):934–8.
- Thorlund JB, Juhl CB, Roos EM, Lohmander LS. Arthroscopic surgery for degenerative knee: systematic review and meta-analysis of benefits and harms. Br J Sports Med. 2015;49(19):1229–35.
- Beaufils P, Becker R, Kopf S, Englund M, Verdonk R, Ollivier M, Seil R. Surgical management of degenerative meniscus lesions: the 2016 ESSKA meniscus consensus. Knee Surg Sports Traumatol Arthrosc. 2017;25(2):335–46.
- 10. Jarvinen TL, Guyatt GH. Arthroscopic surgery for knee pain. BMJ. 2016;354:i3934.
- 11. Malmivaara A. Benchmarking controlled trial-a novel concept covering all observational effectiveness studies. Ann Med. 2015;47(4):332–40.
- Herrlin S, Hallander M, Wange P, Weidenhielm L, Werner S. Arthroscopic or conservative treatment of degenerative medial meniscal tears: a prospective randomised trial. Knee Surg Sports Traumatol Arthrosc. 2007;15(4):393–401.
- 13. Katz JN, Losina E. Surgery versus physical therapy for meniscal tear and osteoarthritis. N Engl J Med. 2013;369(7):677–8.
- Sihvonen R, Paavola M, Malmivaara A, Itala A, Joukainen A, Nurmi H, Kalske J, Jarvinen TL, Finnish degenerative meniscal lesion study (FIDELITY) group. Arthroscopic partial meniscectomy versus sham surgery for a degenerative meniscal tear. N Engl J Med. 2013;369(26):2515–24.
- Yim JH, Seon JK, Song EK, Choi JI, Kim MC, Lee KB, Seo HY. A comparative study of meniscectomy and nonoperative treatment for degenerative horizontal tears of the medial meniscus. Am J Sports Med. 2013;41(7):1565–70.
- Gauffin H, Tagesson S, Meunier A, Magnusson H, Kvist J. Knee arthroscopic surgery is beneficial to middle-aged patients with meniscal symptoms: a prospective, randomised, single-blinded study. Osteoarthr Cartil. 2014;22(11):1808–16.
- Kise NJ, Risberg MA, Stensrud S, Ranstam J, Engebretsen L, Roos EM. Exercise therapy versus arthroscopic partial meniscectomy for degenerative meniscal tear in middle aged patients: randomised controlled trial with two year follow-up. BMJ. 2016;354:i3740.
- Petrou S, Gray A. Economic evaluation alongside randomised controlled trials: design, conduct, analysis, and reporting. BMJ. 2011;342:d1548.
- 19. McCabe C, Claxton K, Culyer AJ. The NICE cost-effectiveness threshold: what it is and what that means. Pharmacoeconomics. 2008;26(9):733–44.
- Crum AJ, Leibowitz KA, Verghese A. Making mindset matter. BMJ. 2017;356;j674.
- Higgins JP, Altman DG, Gotzsche PC, Juni P, Moher D, Oxman AD, Savovic J, Schulz KF, Weeks L, Sterne JA, Cochrane Bias methods group, Cochrane Statistical Methods Group. The Cochrane Collaboration's tool for assessing risk of bias in randomised trials. BMJ. 2011;343:d5928.

Ready to submit your research? Choose BMC and benefit from:

- fast, convenient online submission
- thorough peer review by experienced researchers in your field
- rapid publication on acceptance
- support for research data, including large and complex data types
- gold Open Access which fosters wider collaboration and increased citations
- maximum visibility for your research: over 100M website views per year

At BMC, research is always in progress.

Learn more biomedcentral.com/submissions

